

# Achieve your investment goals with the power of 3

International Equity + Domestic Equity + Domestic Debt

## Invest in PGIM INDIA HYBRID EQUITY FUND

An open-ended hybrid scheme investing predominantly in equity and equity-related instruments

PGIM India Hybrid Equity Fund offers you the power of 3 asset classes: International Equity, Domestic Equity and Domestic Debt. The investment being diversified across asset classes, offers investors an opportunity to generate long-term capital appreciation and income.

### #ThePowerof3

pgim india mutual fund

Q

🔿 1800 2667 446

Connect with us on: in 🕤 🔽 📼 🞯

#### What is an Aggressive Hybrid Equity Fund?

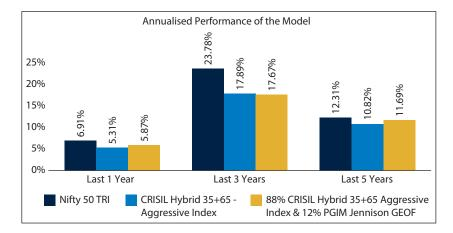
Aggressive hybrid funds have an option to invest in equity and equity related instruments between 65%-80% of total assets with investments in debt instruments ranging between 20%-35% of total assets.

#### Why invest in an Aggressive Hybrid Equity Fund NOW?

- This category of funds lets an investor participate in the equity upside along with an allocation to debt instruments, providing stability.
- Although, the fund invests in equity as well as debt instruments, the allocation ensures the benefit of equity taxation is provided to the investor.
- Markets look positive from the medium term with the near term seeming to be more event driven.

#### Why PGIM India Hybrid Equity Fund?

- The PGIM India Hybrid Equity Fund is the only fund in the said category investing in international equities through the PGIM Jennison Global Equity Opportunities Fund. (Source value research)
- What do we achieve?
  - Diversification to 3 asset classes which have a low correlation
  - Lower portfolio volatility
  - Potentially superior performance over market cycles

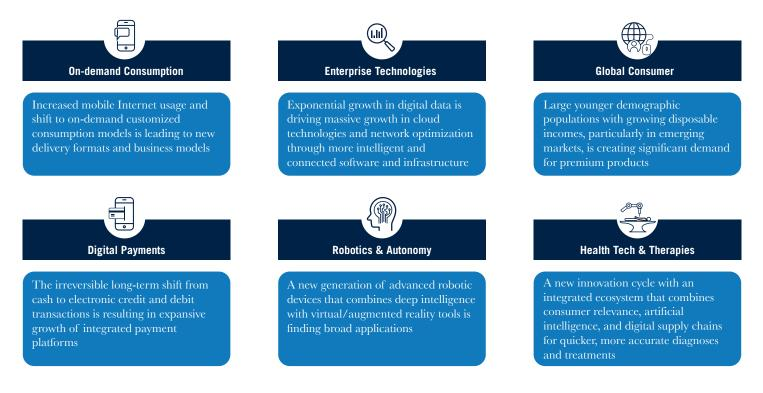


Index	Volatility (Annualized)
NIFTY 50 TR Index	14.95%
CRISIL Hybrid 35+65 - Aggressive Index	9.52%
88% CRISIL Hybrid 35+65 Aggressive Index & 12% PGIM Jennison GEOF	9.20%

(Annualised Returns as on April 30, 2023; Source: AMFI & Bloomberg. The above measures are based on Standard deviation and are for the last 6 years. For the international allocation, the INR NAVs of the PGIM Jennison Global Equity Opportunities Fund have been considered.)

The fund provides a diversification to 3 asset classes with a minimum of 65% of total assets being invested in domestic equity and equity related instruments, up to 15% of total assets being invested in global equities, balance 20% - 35% in Debt Securities and Money Market Instruments.

The global equity allocation is invested in disruptors of tomorrow led by Technology and Consumer Discretionary.



The domestic equity allocation comprises of steady compounders and market share gainers, that is, companies likely to become compounders in future.

- Market share gainers are companies growing faster than the segment in which they operate.
- Steady Compounders are high growth and high quality companies with consistently high ROE.

#### Illustrations of some of the market share gainers and gradual steady compounders

Nature of the Company	Market share movement*	Share Price movement in 10 years
A Plastic & Pipe fittings company	6% in FY11 to 24% in FY22	86x
A Speciality Chemical Company	8.4% in FY15 to 14.4% in FY22	54x
A Bearings Company	27.6% in FY14 to 53.4% in FY22	бх
An Agrochemical Company	16.3% in FY12 to 31.3% in FY22	9x
A Logistics Company	9% in FY12 to 25% in FY22	бх
Nifty		3.3x
Nifty TRI		3.8x

(\* Revenue market share of listed companies. For Banks, it is share of Banking Sector credit) (Source: Bloomberg, Data as on March 31, 2022)

The approach for our fixed income allocation is to run a quality portfolio to provide stable returns with low volatility. Currently, fixed income portfolio seeks to maintain average maturity of short to medium Term.

Key Measures		
Average Maturity	<b>Modified Duration</b>	Portfolio Yield
0.25 Years	0.21 Years	7.03%
0.25 Years	0.21 Years	7.03%

(Source: Internal Research, Data as on April 30, 2023)

PGIM India Hybrid Equity Fund is ideal for investors looking for an opportunity to achieve investment growth via allocation to steady compounders (currently, market share gainers), global disruptors and stability via fixed income allocation, maintained as high quality low duration investments.

#### Performance

Fund		CRISIL Hybrid 35+6	5 - Aggresive Index^	Nifty 50 TR Index #		
Period	Returns (%)	Value (INR)*	Returns (%)	Value (INR)*	Returns (%)	Value (INR)*
Last 1 Year	6.28	10,627	5.31	10,529	6.91	10,689
Last 3 Years	16.33	15,730	17.89	16,368	23.78	18,945
Last 5 Years	7.09	14,080	10.82	16,709	12.31	17,865
Since Inception	12.43	95,310	12.28	92,847	14.17	1,27,895

Date of Inception: Regular Plan: January 29, 2004. All the above returns are of Regular Plan - Growth Option and CAGR. CAGR – Compounded Annual Growth Rate. ^ Scheme Benchmark. # Standard Benchmark. \*Based on standard investment of ₹ 10,000 made at the beginning of the relevant period. Past performance may or may not be sustained in future and should not be used as a basis for comparison with other investments. Different plans have a different expense structure. The debt component of the benchmark is TRI since inception. For equity component of the benchmark, i.e. S&P BSE 200 PRI value is used till 31st July 2006 and TRI is used since 1st Aug 2006. Scheme performance may not strictly be comparable with that of its Standard Benchmark in view of balanced nature of the scheme where a portion of scheme's investments are made in debt instruments. Vivek Sharma (Equity Portion) is managing this scheme since May 12, 2022; Vinay Paharia (Equity Portion) is managing this scheme from April 01, 2023; Ojasvi Khicha (Overseas Investments) is managing this scheme from April 01, 2023. The above returns are as on April 28, 2023. For details of other schemes managed by Vivek Sharma, Vinay Paharia, Ojasvi Khicha and Puneet Pal please see overleaf.

#### Performance of other funds managed by Fund Manager Vinay Paharia as on April 28, 2023

	Last 1 Year	Last 3 Years	Last 5 Years	Managing Since	Co-managed by
		Top 3 Schemes P	erformance (%)		
PGIM India Large Cap Fund NIFTY 100 TRI^	7.33 3.72	19.31 22.75	8.88 11.24	April 01, 2023	Vivek Sharma (Equity) Bhupesh Kalyani (Debt)
PGIM India ELSS Tax Saver Fund NIFTY 500 TRI^	5.67 4.05	26.85 25.17	11.62 11.14	April 01, 2023	A. Anandha (Equity) Bhupesh Kalyani (Debt)
PGIM India Balanced Advantage Fund CRISIL Hybrid 50+50 Moderate Index^	4.55 5.58	-	- -	April 01, 2023	A. Anandha (Equity) Hitash Dang (Equity) Ojasvi Khicha (Overseas) Puneet Pal (Debt)
	В	ottom 3 Schemes	Performance (%)		
PGIM India Small Cap Fund NIFTY Smallcap 250 TRI^	-6.15 -0.13	- -		April 01, 2023	A. Anandha (Equity) Ojasvi Khicha (Overseas) Puneet Pal (Debt)
PGIM India Flexi Cap Fund NIFTY 500 TRI^	0.89 4.05	27.07 25.17	13.01 11.14	April 01, 2023	A. Anandha (Equity) Ojasvi Khicha (Overseas) Puneet Pal (Debt)
PGIM India Midcap Opportunities Fund CRISIL Hybrid 50+50 Moderate Index^	4.55 5.58			April 01, 2023	Vivek Sharma (Equity) Puneet Pal (Debt)

Mr. Vinay Paharia is managing 8 schemes of PGIM India Mutual Fund. Top three and bottom three schemes managed by the fund manager have been derived on the basis of last one year performance ending on April 30, 2023.

#### Performance of other funds managed by Fund Manager Vivek Sharma as on April 28, 2023

	Last 1 Year	Last 3 Years	Last 5 Years	Managing Since	Co-managed by
PGIM India Large Cap Fund	7.33	19.31	8.88	April 01, 2023	Vinay Paharia (Equity)
NIFTY 100 TRI^	3.72	22.75	11.24		Puneet Pal (Debt)
PGIM India Midcap Opportunities Fund	2.84	36.67	15.44	June 01, 2021	Vinay Paharia (Equity)
NIFTY Midcap 150 TRI^	7.46	33.55	12.02		Puneet Pal (Debt)

Mr. Vivek Sharma is managing 3 schemes of PGIM India Mutual Fund.

#### Performance of other funds managed by Fund Manager Ojasvi Khicha as on April 28, 2023

	Last 1 Year	Last 3 Years	Last 5 Years	Managing Since	Co-managed
	Top 3 Scher	nes Performance	e (%)		
PGIM India Balanced Advantage Fund CRISIL Hybrid 50+50 Moderate Index^	4.55 5.58	-	- -	April 01, 2023	Vinay Paharia (Equity) Hitash Dang (Equity) A. Anandha (Equity) Puneet Pal (Debt)
PGIM India Global Equity Opportunties Fund MSCI All Country World Index^	4.34 9.01	10.15 15.22	13.15 11.50	April 01, 2023	-
PGIM India Flexi Cap Fund NIFTY 500 TRI^	0.89 4.05	27.07 25.17	13.01 11.14	April 01, 2023	Vinay Paharia (Equity) A. Anandha (Equity) Puneet Pal (Debt)
	Bottom 3 Sch	emes Performan	ce (%)		
PGIM India Emerging Markets Equity Fund MSCI Emerging Market Index TRI^	-14.21 -0.18	-5.65 7.27	-5.50 3.08	April 01, 2023	-
PGIM India Global Select Real Estate Securities Fund Of Fund FTSE EPRA / NAREIT Developed Index^	-10.53 -8.42			April 01, 2023	-
PGIM India Small Cap Fund NIFTY Smallcap 250 TRI^	-6.15 -0.13	- -		April 01, 2023	Vinay Paharia (Equity) A. Anandha (Equity) Puneet Pal (Debt)

Mr. Ojasvi Khicha is managing 7 schemes of PGIM India Mutual Fund. Top three and bottom three schemes managed by the fund manager have been derived on the basis of last one year performance ending on April 30, 2023.

Performance of other funds managed by Fund Manager Puneet Pal as on April 28, 2023

	Last 1 Year	Last 3 Years	Last 5 Years	Managing Since	Co-managed by			
Top 3 Schemes Performance (%)								
PGIM India Liquid Fund CRISIL Liquid Fund BI Index^	5.93 6.13	4.25 4.57	5.26 5.43	July 16, 2022	Bhupesh Kalyani (Debt)			
PGIM India Money Market Fund CRISIL Money Market Fund BI Index^	5.77 6.17	4.18 4.82		July 16, 2022	Bhupesh Kalyani (Debt)			
PGIM India Overnight Fund Nifty 1D Rate Index ^	5.62 5.78	3.98 4.09		July 16, 2022	Bhupesh Kalyani (Debt)			
Bottom 3 Schemes Performance (%)								
PGIM India Flexi Cap Fund NIFTY 500 TRI^	0.89 4.05	27.07 25.17	13.01 11.14	July 16, 2022	Vinay Paharia (Equity) Vivek Sharma (Equity)			

PGIM India Flexi Cap Fund NIFTY 500 TRIA	0.89 4.05	27.07 25.17	13.01 11.14	July 16, 2022	Vinay Paharia (Equity) Vivek Sharma (Equity)
PGIM India Midcap Opportunities Fund	2.84	36.67	15.44	July 16, 2022	Vinay Paharia (Equity)
NIFTY Midcap 150 TRIA	7.46	33.55	12.02		Vivek Sharma (Equity)
PGIM India Equity Savings Fund	4.20	10.23	6.58	December 01, 2021	A. Anandha (Equity)
NIFTY Equity Savings Index^	6.17	11.46	8.56		Vinay Paharia (Equity) Hitash Dang (Equity)

Mr. Puneet Pal is managing 18 schemes of PGIM India Mutual Fund. Top three and bottom three schemes managed by the fund manager have been derived on the basis of last one year performance ending on April 30, 2023.

^ Scheme Benchmark. Past performance may or may not be sustained in future and should not be used as a basis for comparison with other investments. The above returns are of Regular Plan - Growth Option of respective schemes. All the above returns are CAGR. CAGR - Compounded Annual Growth Rate. Different plans have a different expense structure. On account of difference in scheme features, the performance of these schemes are not strictly comparable. Please refer www.pgimindiamf.com for details on performance of all schemes (including Direct Plan). Returns for the benchmark have been calculated using TRI values. Please refer www.pgimindiamf.com for details on performance of all schemes (including Direct Plan).

#### About Us

PGIM India Mutual Fund is a wholly owned business of PGIM, the global investment management business of the US based Prudential Financial, Inc. (PFI). PGIM India Asset Management is the full service investment manager of PGIM India Mutual Fund, offering a broad range of equity and fixed income solutions to retail and institutional investors throughout the country. We manage 23 open-ended funds operated by 17 investment professionals. In addition to managing our investors assets through domestic Mutual Funds, we also offer Offshore Funds and Portfolio Management Services. The fund house leverages the strength and stability of PGIM's 145-year legacy to build on its decade long history in India. Headquartered in Mumbai, PGIM India Mutual Fund has a presence in 27 cities across the country. PGIM India Mutual Fund brings a rich blend of global resources, intellectual acumen and local investment expertise and is committed to designing superior and meaningful, wealth building solutions for our investors. PGIM India provides unique training and educational programs for building exceptional capabilities and best business practices for its business associates.

\* These are based on fund manager's current outlook & Subject to change. The views of the Fund Manager should not be construed as an advice and investors must make their own investment decisions regarding suitability of the funds based on their specific investment objectives and financial positions and using such independent advisors as they believe necessary.

🔿 1800 2667 446

#### pgim india mutual fund

#### Riskometer

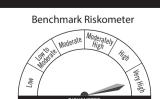
This product is suitable for investors who are seeking\*:

- Capital growth over the long term
- Investing predominantly in equity and equity related securities.
- Degree of risk VERY HIGH

\*Investors should consult their financial advisers if in doubt about whether the product is suitable for them.



Investors understand that their principal will be at very high risk



D

Connect with us on: in f 🗾

CRISIL Hybrid 35+65 - Aggresive Index Benchmark riskometer is at very high risk

The views of the Fund Manager should not be construed as an advice and investors must make their own investment decisions regarding suitability of the funds based on their specific investment objectives and financial positions and using such independent advisors as they believe necessary. ©2023 Prudential Financial, Inc. (PFI) and its related entities. PGIM, the PGIM logo, and the Rock symbol are service marks of Prudential Financial, Inc., and its related entities, registered in many jurisdictions worldwide.

Mutual Fund investments are subject to market risks, read all scheme related documents carefully.

Q